# **PyroMini**

# Miniature Infrared Temperature Sensor with Optional High-Ambient Sensing Head and Touch Screen



- Miniature sensing head and configurable electronics module
- Touch screen (optional) for temperature indication and configuration. Screen changes colour in alarm condition for maximum visibility
- High-ambient sensing head (optional) withstands up to 180°C without cooling
- Adjustable emissivity setting on all models suitable for a wide range of target materials such as paper, plastics, food, painted surfaces, and many more
- Data logging to MicroSD Card (optional) on touch screen models
- Resistant to interference from movement of sensing head cable - ideal for mounting on robot arms
- 4 to 20 mA or RS485 Modbus outputs
- Alarm relay outputs rated 24 V DC (optional) no need for separate trip amplifier
- Temperature ranges from -20 to 1000°C
- Maximum, minimum, average and instantaneous readings, peak or valley hold, reflected energy compensation
- Optional mounting brackets, air purge collar and laser sighting tool
- Sensing head sealed to IP65

#### GENERAL SPECIFICATIONS

# Temperature Range

See table of Model Numbers

Maximum Temperature Span (-CRT models) 1020°C

Minimum Temperature Span (-CRT models)

# Output

4 to 20 mA or RS485 Modbus

# Field of View

See table of Model Numbers

#### Accuracy

± 1°C or 1%, whichever is greater

# Repeatability

 $\pm$  0.5°C or 0.5%, whichever is greater

#### **Emissivity Setting Range**

0.20 to 1.00

#### **Emissivity Setting Method**

- -CB models: via two rotary switches in electronics box
- -BB and -BT models: via RS485
- -CRT and -BT models: via touch screen

## Response Time, t<sub>90</sub>

240 ms (90% response)

# Spectral Range

8 to 14 µm

# Supply Voltage

24 V DC  $\pm$  5%

# **Maximum Current Draw**

100 mA

# Maximum Loop Impedance

CB and -CRT models: 900  $\Omega$  (4 to 20 mA output)

# Alarm Relays (-CRT models)

2 x Single Pole Changeover alarm relays rated 24 V DC, 1 A, isolated 500 V DC

#### MECHANICAL

	Sensing head	Electronics Module
Construction	Stainless Steel 316	Die-cast Aluminium
Major Dimensions	Ø18 x 45 mm (see diagram)	98(w) x 64(h) x 36(d) mm (see diagram)
Mounting	M16 x 1 mm thread	Two M4 screws for wall mounting (see diagram)

# Cable Length (sensing head to electronics module)

Weight with 1 m Cable

Cable Connections

**Output Cable Gland** 

1 m (standard), up to 30 m (optional) 390 g (approx) Removable screw terminal blocks (see Connections)

Conductor size: 28 AWG to 18 AWG
Suitable for cable diameters 3.0 to 6.5 mm

# ENVIRONMENTAL

	Sensing head	Electronics Module	Electronics Module	
		(without touch screen)	(with touch screen)	
Environmental Rating	IP65 (NEMA 4)	IP65 (NEMA 4)	_	
Ambient Temperature Range	See table of Model Nos	0°C to 60°C	0°C to 60°C	
Relative Humidity	Maximum 95%	Maximum 95%	Maximum 95%	
	non-condensing	non-condensing	non-condensing	
CE Marked	Yes	Yes	Yes	
RoHS Compliant	Yes	Yes	Yes	

# ELECTROMAGNETIC COMPATIBILITY STANDARDS:

Class	Standard	Description	
EMC Directive	EN61326-1:2006	Electrical equipment for measurement, control	
		and laboratory use - Industrial	
- Immunity	IEC 61000-4-2	Electrostatic Discharge Immunity	
	IEC 61000-4-3	Electromagnetic Field Immunity	
	IEC 61000-4-4	Burst Immunity	
	IEC 61000-4-5	Surge Immunity	
	IEC 61000-4-6	Conducted RF Immunity	
- Emissions	EN 55022A RF Emissions Class A		
	EN 55022B	RF Emissions Class B	



# **TOUCH SCREEN** (-CRT AND -BT MODELS)

The optional backlit touch screen interface mounted in the lid of the electronics module provides a large, bright display of the measured temperature, as well as controls allowing full configuration of the sensor. The graph view shows the history of the measured temperature.

In alarm conditions, the display changes colour to provide an immediate and obvious alarm indication. Alarm modes and levels can be configured via the touch screen.

## TOUCH SCREEN SPECIFICATIONS

**Configurable Parameters** 

Touch Screen Display Format 2.83" (72 mm) resistive touch TFT, 320 x 240 pixels, backlit Temperature range, temperature units, emissivity setting, reflected

energy compensation, alarms, signal processing, Modbus address

(-BT models), date and time, data logging

**Temperature Units** 

°C or °F configurable 0.1°

**Temperature Resolution Alarm Configuration** 

Two alarms with adjustable level, individually configurable as HI or LO.

Alarm 2 can be set to target temperature or sensing head internal

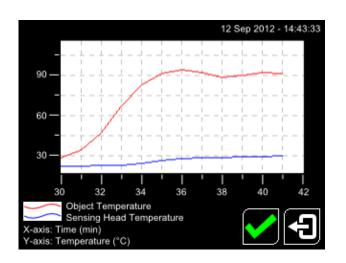
Signal Processing Average, peak hold, valley hold, minimum, maximum

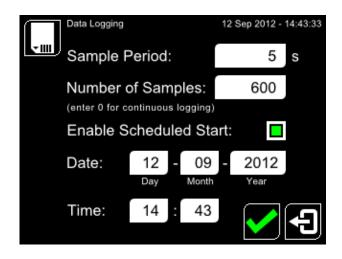
#### **EXAMPLE SCREENSHOTS**



Screen shown with red background to indicate alarm condition







# DATA LOGGING SPECIFICATIONS

Data Logging Interval 1 to 86,400 seconds

(1 day)

MicroSD Card

Max. capacity: 2 GB (not included)

**Internal Clock Battery** Variables Logged

1 x BR 1225 3V (not included) Target temperature, sensing head temperature, electronics module temperature, max, min, average, emissivity setting, reflected energy compensation temperature

File format Configurable **Parameters** 

Sample period, number of samples, scheduled start date and time

# DATA LOGGING (-CRT AND -BT MODELS)

The PyroMini can be used as a standalone data logger.

PyroMini models -CRT and -BT include a MicroSD card slot for data logging, which can be configured via the touch screen interface. The user can select the sample rate and the number of samples to be taken and schedule the data logging to start at a certain time.

Data is stored on the MicroSD card in .csv format and can be viewed and edited easily using spreadsheet software.

A MicroSD card with SD card adapter is available as an optional accessory.

The MicroSD card slot and battery holder are located on the touch screen circuit board in the lid of the PyroMini. Readings are time and date stamped using the sensor's internal clock. The clock is reset when the power is disconnected, or it will continue if the optional battery is fitted.

#### MODEL NUMBERS

Series	Sensing Head Operating Temperature Range	Field of View	Measurement Temperature Range	Output and Interface
РМ	MA	21 151 301 CF	LT MT HT XT	СВ
			CT	CRT BB BT
	НА	201	HT XT	СВ
			СТ	CRT BB BT




# SENSING HEAD OPERATING TEMPERATURE RANGE


-MA 0°C to 60°C 0°C to 180°C -HA


The High Ambient sensing head is capable of withstanding temperatures of up to 180°C without cooling. It is available with 20:1 optics.


There is no need to supply cooling air or water, and the miniature sensing head is much smaller than bulky, cooled sensors.


# DIAMETER OF TARGET SPOT MEASURED VERSUS DISTANCE FROM SENSING HEAD - 90% ENERGY



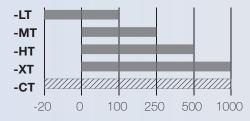








# MEASUREMENT TEMPERATURE RANGE (°C)



Fixed (e.g. -MT: 0°C @ 4 mA, 250°C @ 20 mA)

-CRT models: 4 to 20 mA output configurable within this range -BT and -BB models: Digital output, full range

# EXAMPLE: PM-MA-301-CT-BT

Series	Sensing Head Operating Temperature	Optics	Temperature Range	Output and Interface
PM PyroMini	-MA 0°C to 60°C	-301 30:1 divergent	-CT configurable within the	-BT RS485 Modbus output,
			limits: -20 to 1000 °C	with touchscreen

# **OUTPUT AND INTERFACE**

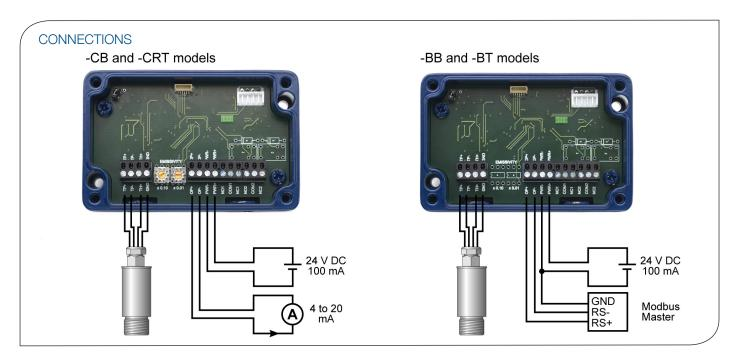
-CB 4 to 20 mA output, no touch screen

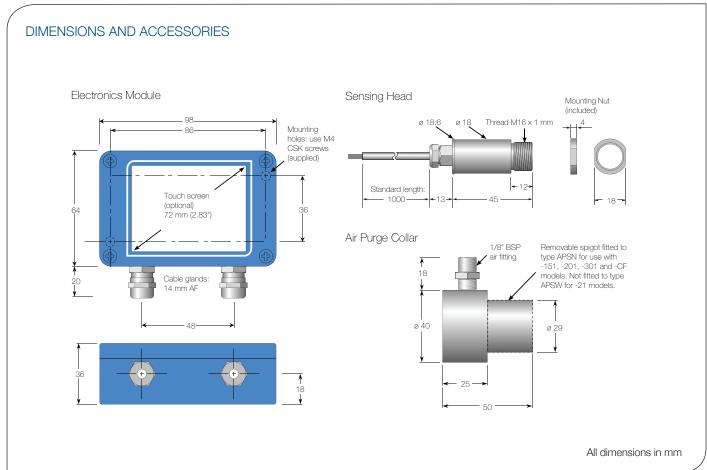
-CRT 4 to 20 mA output and two alarm relay outputs, with touch screen

-BB RS485 Modbus output, no touch

-BT RS485 Modbus output, with touch

screen





# ACCESSORIES ALSO AVAILABLE

MicroSD Card with SD Card adapter: stores logged data (-CRT and -BT models) **MSD**Battery: retains date and time between power cycles (-CRT and -BT models) **BAT**Extended cable between sensing head and electronics module (-MA models) **PMCE**(-HA models) **PMCEHT** 

Calibration certificate CALCERTA

RS485 to USB converter with CalexSoft software (BT and BB models) **BC** Laser sighting tool **LSTS** 







Air Purge Collar

# **Calex Electronics Limited**